

# Current Sense / Low Frequency Transformers

## C S E 1 8 7 L

### **Description:**

Triad's low frequency current sense transformers are designed to monitor current from 0.1 to 30 amperes at frequencies from 50 Hz to 400 Hz. This product is also available in potted coil construction as CSE187L-P.

Electrical Specifications at 25° C: Turns ratio: Primary to sense 1: 500 Suggested burden resistor:  $60\Omega$ Typical output: 110mV/Amp

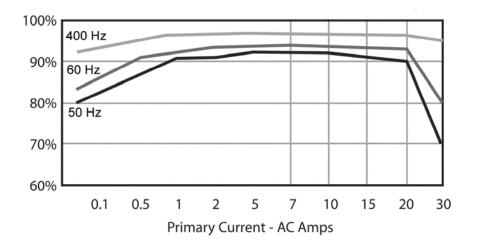
Primary DCR: 250 micro ohms maximum

Sense DCR: 21 ohms maximum

Maximum output voltage: 4.0Vrms. Burden resistor value must be selected

to not exceed this voltage.

#### **Response Curve:**



#### Construction:

These transformers are provided with Recognized Component electrical insulation system (OBJY2), Class 130 (B), designated "B3". Products are designed, built and 100% tested for a hi-pot of 2500V, winding to winding and 1250V, winding to core.

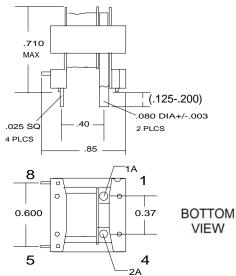
#### **Agency Files:**

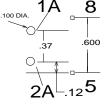
UL file E50476 – Electrical Insulation Systems, Class "B3", 130C UL file E205349 – Component, Instrument Transformer (XODW2)

**RoHS Compliance:** As of manufacturing date February 2005, all standard products meet the requirements of 2002/95/EC, known as the RoHS initiative.

\*Upon printing, this document is considered "uncontrolled". Please contact Triad Magnetics' website for the most current version.







PC BOARD LAYOUT



**SCHEMATIC** 

web:www.TriadMagnetics.com Phone 951-277-0757 Fax 951-277-2757 22520B Temescal Canyon Road Corona ,California 92883

Publish Date: July 29, 2008